


# Strategy Update, Opus Energy and OCGT Projects

Investor Presentation 6 December 2016



### Agenda

#### **New Drax**

**Dorothy Thompson –** Chief Executive Officer

### **Opus Energy & OCGT Projects**

**Dorothy Thompson** 

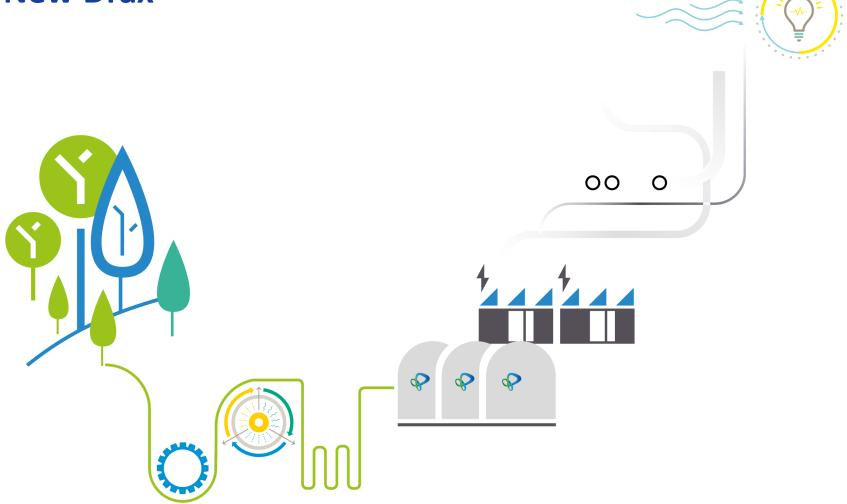
Will Gardiner – Chief Financial Officer

### **Summary**

**Dorothy Thompson** 



### **New Drax**



### **Strategy Review**

### A key catalyst is State aid approval

Remain confident of CfD approval

- Long-term private law contract with strong revenue visibility
- Solid foundation to the strategy

#### **Context to strategy update**

Biomass transformation project to complete in 2016

Comprehensive review for strategy post completion

### 2016 EBITDA remain in line with expectations at H1 2016 results announcement

### 2016 H1 results announcement updated on strategy and objectives

Higher quality diversified earnings and management of commodity market exposure

- An increase in contractual and non commodity related earnings
- Broader and more diversified earnings

#### Targeted long-term growth opportunities

- Priority on post 2027 earnings
- Creating new opportunities in all the markets in which we operate

### **Our Purpose**

To help change the way energy is generated, supplied and used for a better future

#### How

By providing inspiring, flexible energy solutions that make a difference to customers

#### **Result**

A diversified energy business with expertise and operations in a range of markets interacting with each other

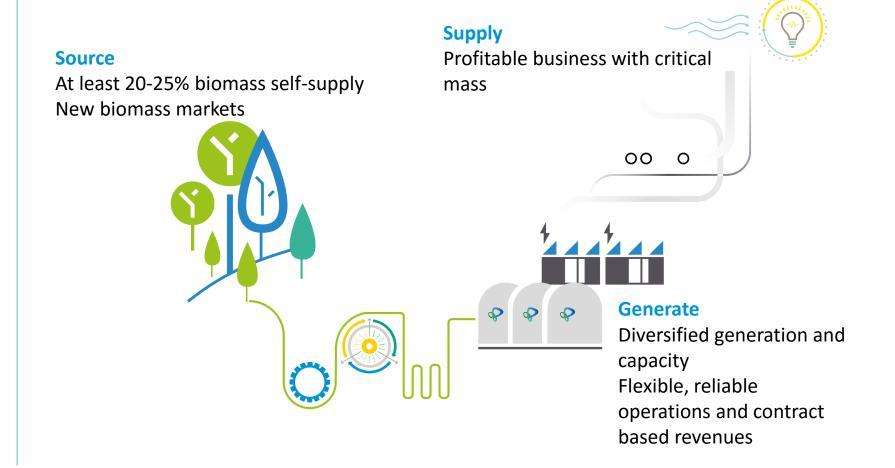
A strong, sustainable business model, with higher quality earnings and cash flows from a broader base of long-term business opportunities

**Delivering targeted Deploying expertise across** growth the supply chain Generation Corporate Centres of **Excellence Enabling** Value Retail **Biomass fuel** and supply Embrace change, be agile, keep it simple

Drax values – underpin everything we do

### **Strategic Summary**

A strategy for all areas, with long-term benefits for all stakeholders

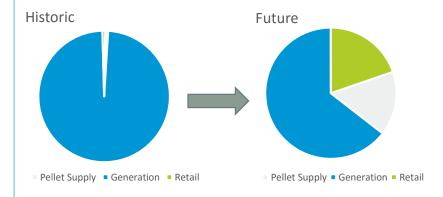


### **Diversification of Base**

Creation of a long-term higher quality, more diversified earnings base

### Increasingly diversified earnings...

(illustrative earnings)



### **Creating opportunities for scale in all areas**

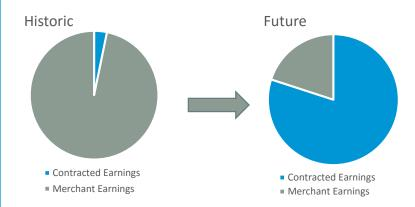
Pellet supply

Generation – existing and new

Retail

### ...offering higher quality and greater visibility

(illustrative earnings)

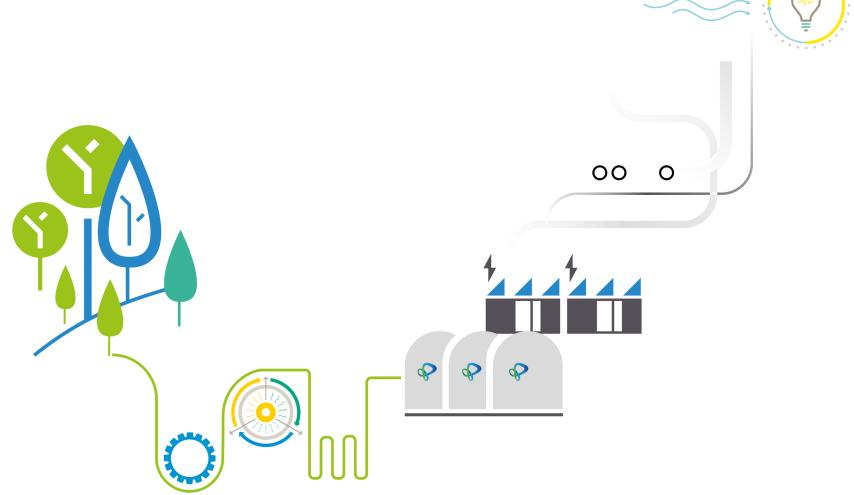


# Increasing contracted earnings, retaining upside to higher power prices

Contracted earnings – CfD, Ancillary Services, capacity payments, retail, biomass pellet supply

Merchant earnings – Coal and ROC generation, balancing market activity

# **Opus Energy**



### Proposed Acquisition of Opus Energy (Opus) for £340m

The leading "challenger brand" in the SME market

### A large, well established and proven business

### Founded in 2002 by current management team

- Experienced management team those critical to Drax committed to stay
- A consistent track record of profitable growth<sup>(1)</sup>
- Strong credit and risk management including commodity risk

### Opus has always focused on the Small Medium Enterprise (SME) market

- An attractive market segment
- Supplier of electricity and gas
- The UK's 6<sup>th</sup> largest non-domestic electricity supplier by meters

#### A low cost business model

- Customers acquired using brokers and direct sales
- Commitment to customer service, high levels of customer retention

### **Key Facts**<sup>(2)</sup>

£573m Revenues

£33m EBIT 6% Margin

265K Customer Meters

4.0TWh Electricity

1.7TWh Gas

c.870<sup>(3)</sup> Staff

Shareholders
Management, Engie
and Telecom Plus

- (2) YE March 2016
- (3) Current headcount

<sup>(1)</sup> Underlying profit reflecting removal of Climate Change Levy Exemptions

### **Drax is a Natural Owner of Opus**

### Compatible and complementary to existing retail business

### Complementary market positions

- Haven Power has strength in the I&C market
  - Haven Power has a well established platform for supplying large I&C customers
- Opus is well established in the SME market
  - Offering a platform and capability for establishing a strong position in the SME market

#### Good cultural fit

- Challenger mentality
- Disciplined focus on risk management
- Common focus on customer service
- Integration team established, full integration plan well advanced

### **Opportunities and benefits across the Group**

- Trading and risk management benefits from combined power and commodity position
- Leverage on Drax flexible, reliable, renewable power generation offering to create energy solutions for customer

### **Strategic Benefits of Acquisition**

### **Acceleration of Drax's retail strategy**

Large and profitable SME business today

- Immediate market share
- High levels of customer retention >85%
- Gas sales expertise

Focused on profitable SME customers

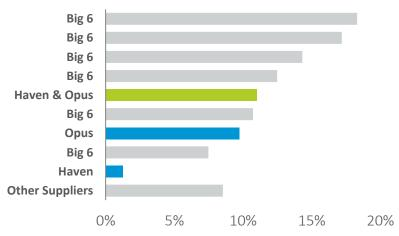
A proven financial and operational track record

Consistent sales and profit growth<sup>(1)</sup>

#### Platform for further growth

- Infrastructure and expertise to support growth
- Established routes to market for power and gas in SME
- Opportunities for new products and services

### **Non Domestic Electricity Market Share by Meters**



Source: Cornwall Energy (sub 30GWh markets)

<sup>(1)</sup> Underlying profit reflecting removal of Climate Change Levy Exemptions

### **A Strong Investment Case**

### A compelling range of strategic and financial benefits

### **Acquisition benefits to Drax Group**

- Acceleration of Drax's retail strategy
  - Platform for growth
  - Compatible and complementary to existing retail business
- Advances transition to broader, higher quality long-term earnings
- Attractive financial returns
- Synergy potential

### **Funding**

All cash consideration, fully underwritten

Credit facility agreed



### **A Strong New Retail Business**

Complementary businesses, with scale today in I&C and SME markets

Key Metrics	Haven YE Dec 2015	Opus YE Mar 2016	Proforma
Revenues (£m)	1,290	573	1,863
Gross Profit (£m)	19	107	126
Gross profit margin	1%	19%	
Customer Meters (000's)	30	265	295
Power (TWh)	13.8	4.0	17.8
Gas (TWh)	-	1.7	1.7
Staff	c.400	c.870	c.1,270

### **Attractive Financial & Growth Profile in the SME Market**

Solid historic financial performance, proven growth and low capital intensity

Financial Metrics	Mar-14	Mar-15	Mar-16
Revenues (£m)	434	524	573
Year on year growth %		21%	9%
Gross Profit (£m)	79	97	107
Gross profit margin %	18%	19%	19%
Operating Cost (£m)	49	60	73
EBITDA (£m) <sup>(1)</sup>	30	38	34
EBIT (£m) <sup>(1)</sup>	29	37	33
Cash from Operations (£m)	28	32	34

Operational Metrics	Mar-14	Mar-15	Mar-16
Meters (000's)	175	223	265
Year on year growth %		27%	19%
Power (TWh)	3.4	3.8	4.0
Gas (TWh)	0.8	1.2	1.7

### Strong financial and growth performance

Track record of customer and revenue growth

Consistent mid single digit EBIT margin

2017 profit in line with 2016

Strong cash conversion and low capital intensity

<sup>(1)</sup> Reduction in 2016 reflects removal of Climate Change Levy Exemptions

### **Financial Benefits of Acquisition**

### Advances transition to higher quality long-term earnings

Creation of new long-term retail earnings

Visibility of initial contract length (1-3 years) and a high level of customer retention >85%

Opportunity for alternative hedge to commodity market exposure

#### **Attractive financial returns**

Return on invested capital greater than cost of capital

Significantly accretive to earnings, with strong cash flow generation

### **Synergies**

Elimination of the majority of historic trading arrangement costs – c.£6m

Opportunity for traditional operational efficiencies over time

### **Funding and Process**

### **Funding the acquisition**

New facility agreed to fully debt fund

Robust sub-investment grade business model

S&P's BB rating affirmed in November 2016

Expect to refinance debt in 2017

### **Timetable**

6 December – share purchase agreement signed and announced


Early 2017 – Class 1 circular distributed and notice of General Meeting sent to shareholders

#### **Conditions**

Subject to approval of CfD contract by European Commission

Subject to shareholder approval

# **OCGT Projects**



### A Response to a Changing System Dynamic

### **Open Cycle Gas Turbine (OCGT)**

#### A response to changing generation dynamic

- Growth of intermittent generation
- Closure of large thermal plant
- Continued generation from inflexible nuclear

#### Government targeting new gas capacity

 Supported by 15 year contract in capacity market, subject to clearing price

#### Fast response assets for system stability services

- Highly flexible capacity
- From cold to full load in ten minutes
- Mid merit plant, dispatch at times of system stress
- Low capital and operating cost, 10-15 permanent staff per unit



### **Details of Acquisition**

Potential development of c.1,200MW of OCGT backed by 15 year CM contract

### **OCGT Projects**

Four OCGT sites with total capacity of c.1,200MW

- Two sites with principal permits
  - Registered in 2016 T-4 capacity market auction for 2020/21
- Two sites in permit process
  - Targeted for 2019 T-4 capacity market auction for 2023/24
- Full development cost per project £80-100m

### **Acquisition Terms**

- Initial purchase price £18.5m
- Additional payment depending on clearing price

### Funding the acquisition

Consideration paid from cash



### **Strategic Benefits of Acquisition**

### Opportunity to enhance Drax's generation strategy

#### Lower carbon future

#### Capacity and flexibility support

- Essential market support to enable wind, solar and nuclear
- Complementary to Drax's low carbon, flexible biomass generation

#### Using core competencies

- Engineering
- Electricity and gas trading
- Project execution

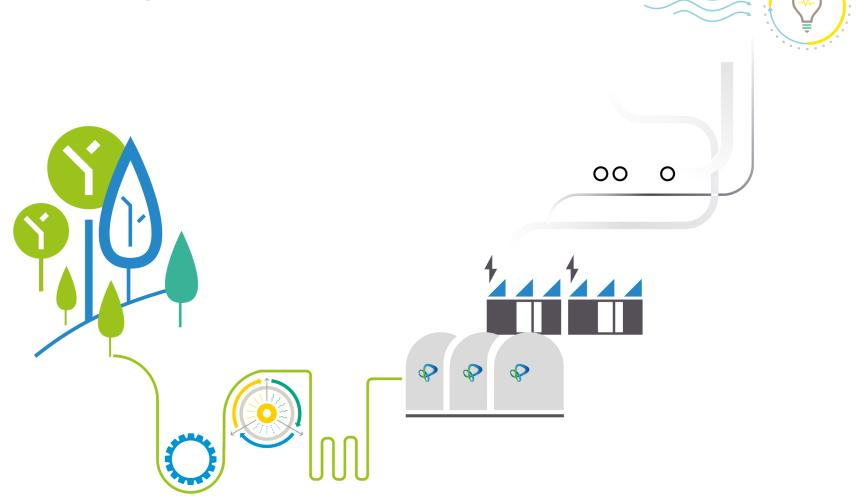
#### Creation of new long-term generation earnings

- High level of earnings visibility supported by 15 year capacity market contract, subject to clearing price
- Market opportunities in peak price periods

#### Diversified generation mix

Generation assets in different transmission zones

# **Summary**



# Creation of a Long-term Higher Quality, More Diversified Earnings Base

### **Opus**

Proposed acquisition of Opus for £340m

A well established and proven retail business serving the SME market

Compelling range of strategic and financial benefits

Diversifies Drax earnings base

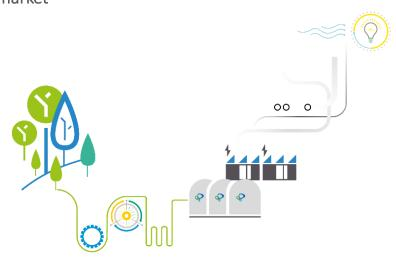
### **OCGT Projects**

A response to changing energy requirements

Acquisition of OCGT projects for £18.5m, with additional consideration payable dependent on clearing price in capacity market auctions

Four c.300MW OCGT gas-fired plant development projects

Diversifies Drax's generation mix



Changing the way energy is generated, supplied and used for a better future

### **Disclaimer**

In this document, "presentation" shall mean and include the document that follows, any oral briefing and any question-and-answer session in connection with it. By attending or reading the presentation, you will be deemed to have agreed to the obligations and restrictions set out below.

This presentation is strictly private and confidential. It is not an offer or invitation to the public and should not be reproduced or circulated or used for any purpose other than assisting with the assessment of the material referred to in it.

The information contained in the presentation constitutes inside information in relation to the Company within the meaning of Part V of the Criminal Justice Act, as amended from time to time, and disclosure of such information may constitute a criminal offence. Disclosure of such information or taking actions in relation to the shares of the Company or any other listed company referred to in this presentation may also constitute "market abuse" within the meaning of the Market Abuse Regulation.

We treat these discussions with the strictest confidence and require that you and any person to whom you circulate this presentation will do the same. Under no circumstances may any person contact the management or employees of Drax Group plc (the "Company") or its shareholders, or visit any sites used by the Company.

No representations or warranties, express or implied are given in, or in respect of, this presentation or any further information supplied. In no circumstances, to the fullest extent permitted by law, will the Company, or any of its respective subsidiaries, shareholders, affiliates, representatives, partners, directors, officers, employees, advisers or agents (collectively "the Relevant Parties") be responsible or liable for any direct, indirect or consequential loss or loss of profit arising from the use of this presentation, its contents (including the management presentations and details on the market), its omissions, reliance on the information contained herein, or on opinions communicated in relation thereto or otherwise arising in connection therewith. The presentation is supplied as a guide only and does not purport to contain all the information that you may require.

The information contained herein does not, and will not, form any part of a contract or offer for sale. Furthermore it does not constitute an offer capable of acceptance and no binding commitment may be entered into on the basis of the information contained herein.

This document is intended for distribution in the United Kingdom only to persons who have (i) professional experience in matters relating to investments who fall within Article 19(5); or (ii) high net worth companies or unincorporated associations falling within Article 49, in each case of the Financial Services and Markets Act 2000 (Financial Promotion) Order 2005 or to those persons to whom it can otherwise lawfully be distributed. The contents of this presentation are only available to such persons and any persons of any other description should not act upon the contents of this document or any other information supplied with it.

This presentation may contain forward-looking statements that are based on current expectations or beliefs, as well as assumptions about future events. Although we believe our expectations, beliefs and assumptions are reasonable, reliance should not be placed on any such statements because, by their very nature, they are subject to known and unknown risks and uncertainties and can be affected by other factors that could cause actual results, and our plans and objectives, to differ materially from those expressed or implied in the forward-looking statements. You are cautioned not to place undue reliance on any forward-looking statements, which speak only as of the date hereof. The Company undertakes no obligation to revise or update any forward-looking statement contained within this presentation, regardless of whether those statements are affected as a result of new information, further events or otherwise.

This presentation, including this disclaimer, shall be governed by and construed in accordance with English law and any claims or disputes, whether contractual or non-contractual, arising out of, or in connection with, this presentation, including this disclaimer, shall be subject to the exclusive jurisdiction of the English Courts.



# Strategy Update, Opus Energy and OCGT Projects

Investor Presentation 6 December 2016

